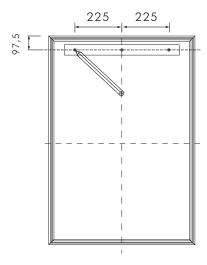
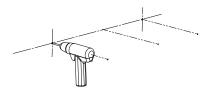
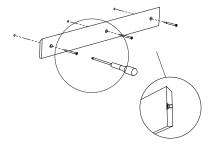
PINBOARD GUIDE

Measure out the placement of the wall mount and mark the wall.



Drill holes on the marks and insert wall plugs. Screw the wall mount onto the wall. Plugs and screws not included.





3 Hang the pinboard onto the wall mount. Your pinboard is now ready for use.

